

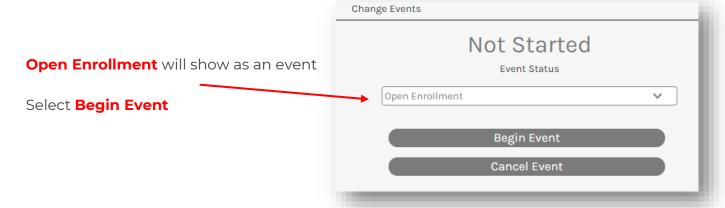


To enroll in your 2024 benefits, navigate to www.infinityhr.com

Enter your username and password and select **SIGN IN**

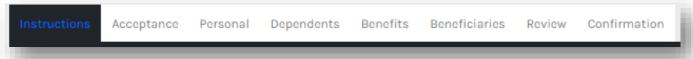
If a username/password has been forgotten select the appropriate links or contact your administrator





There are **eight** tabs to complete

Note: You must Save & Continue through each tab to advance to the next tab



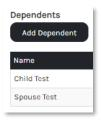
- 1. Instructions: Please read before continuing
- 2. Acceptance: Accept the terms and conditions of the website
- 3. Personal: Review your demographic information, if something does not look correct, please edit and save







Open Enrollment for 2022 Plan Year

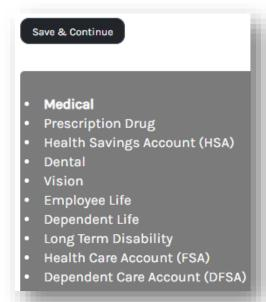


SSN	Gender	Birth Date	Relationship
222334444	Male	02/03/2015	Child
123456789	Male	03/01/1980	Spouse

4. Dependents: Review your dependents, add any missing information

5. Benefits

- Make your benefit elections
- Select the plan and tier you would like to enroll in
 - Be sure to select all applicable dependents
- Select Save & Continue through each benefit



6. Coordination of Benefits: Make sure under your medical enrollment you note any other medical coverage you may have under Coordination of Benefits



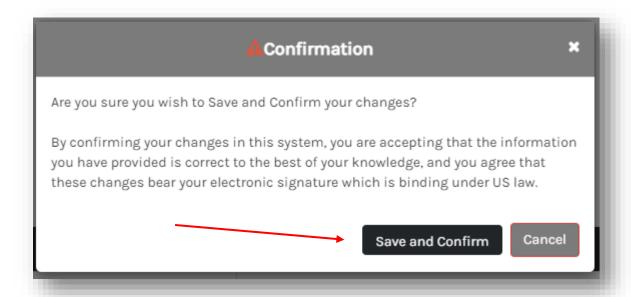






Open Enrollment for 2022 Plan Year

- 7. Review: Review all information to ensure accuracy
- **8. Confirmation:** Save and confirm your changes



That's it! You Are Done!

All elections will be transmitted to carriers and if electing a new benefit cards will be mailed

For technical questions please contact:

MichiganUMC@hrpro.com

